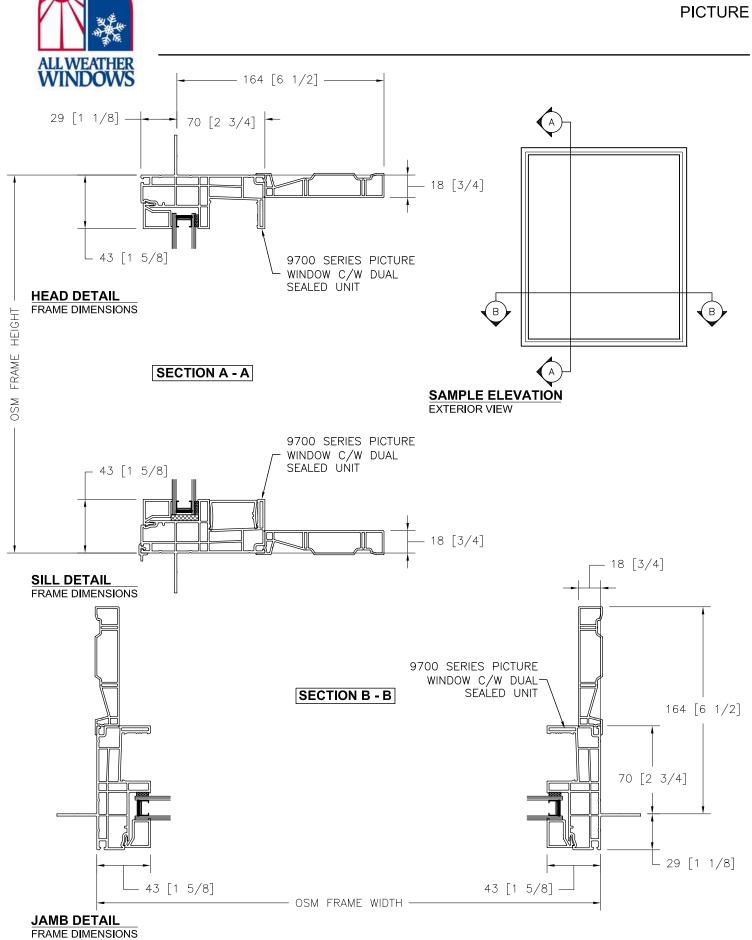
SUMMIT

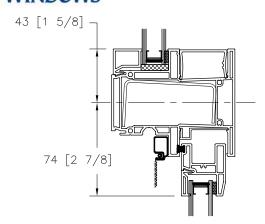
9700 SERIES
SECTION DETAILS

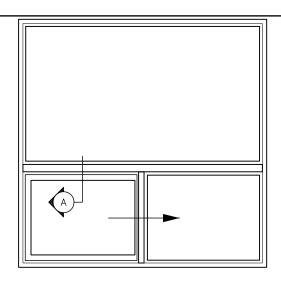


ALL WEATHER WINDOWS

SUMMIT

9700 SERIES SECTION DETAILS MULLIONS

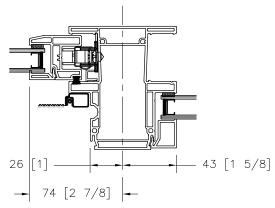


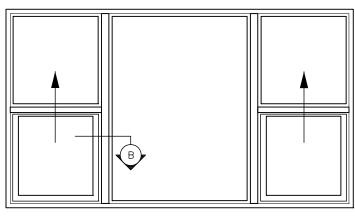


A. PICTURE / GLIDER
MULLION DETAIL C/W STEEL REINFORCING

SAMPLE ELEVATION

EXTERIOR VIEW

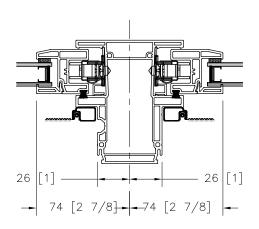


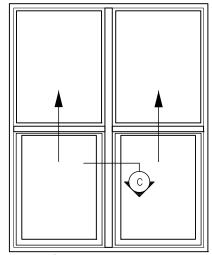


B. SINGLE HUNG - PICTURE MULLION DETAIL

SAMPLE ELEVATION

EXTERIOR VIEW





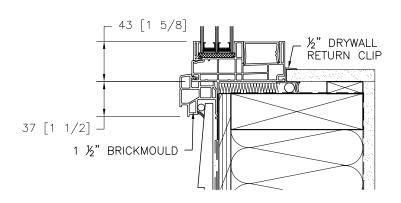
C. SINGLE HUNG - SINGLE HUNG
MULLION DETAIL

SAMPLE ELEVATION EXTERIOR VIEW

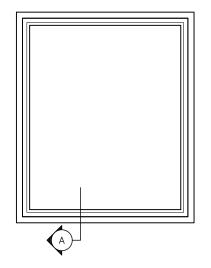


SUMMIT

9700 SERIES SECTION DETAILS OPTIONS

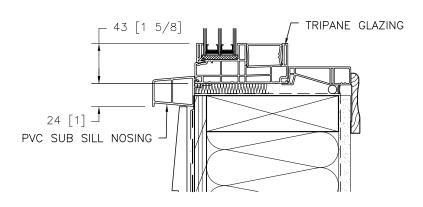


A - 1 1/2" BRICKMOULD AND 1/2" DRYWALL CLIP OPTION: 1/2" DRYWALL CLIP SHOWN; 3/4" AVAILABLE.



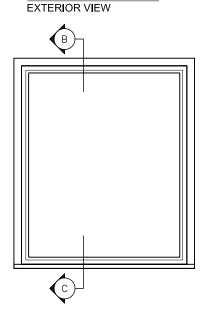
2" RENO BRICKMOULD 46 [1 7/8] 43 [1 5/8]

B - 2" 'RENO' BRICKMOULD OPTION: 2" BRICKMOULD SHOWN; 1 1/2" AVAILABLE



C - PVC SUBSILL NOSING
OPTION

SAMPLE ELEVATION

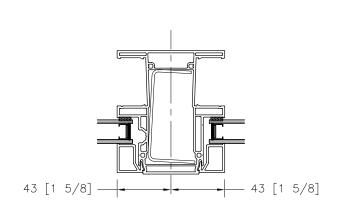


SAMPLE ELEVATION EXTERIOR VIEW

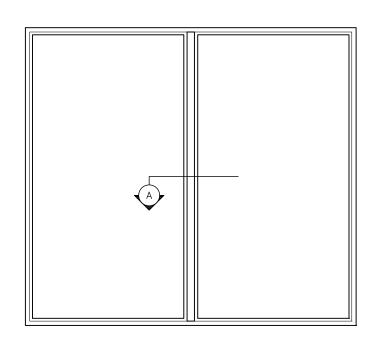


SUMMIT

9700 SERIES
SECTION DETAILS
REINFORCING





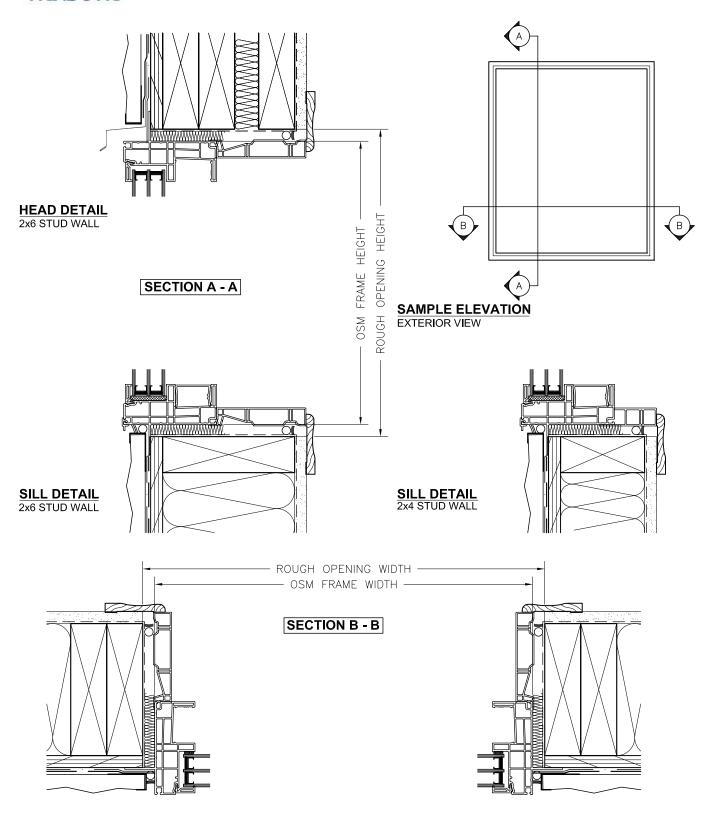


SAMPLE ELEVATION EXTERIOR VIEW

ALL WEATHER WINDOWS

SUMMIT

9700 SERIES SECTION DETAILS WALL DETAILS



JAMB DETAIL 2x6 STUD WALL