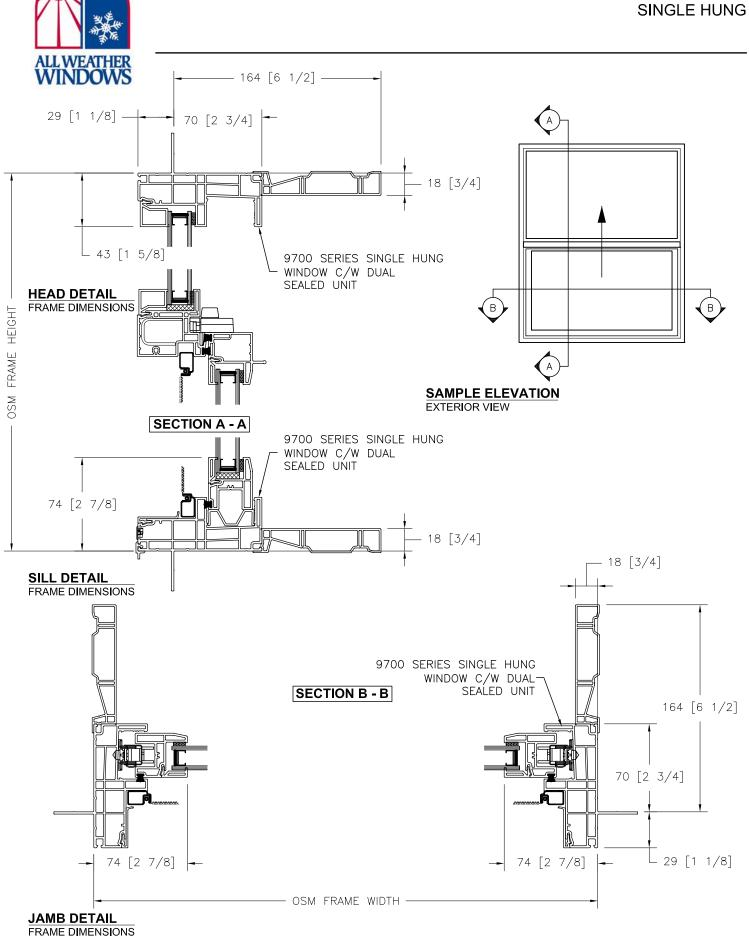
## **SUMMIT**

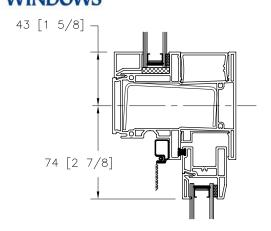
9700 SERIES
SECTION DETAILS

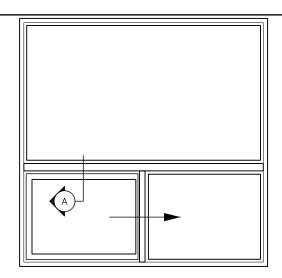


# ALL WEATHER WINDOWS

### **SUMMIT**

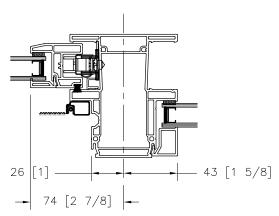
# 9700 SERIES SECTION DETAILS MULLIONS





A. PICTURE / GLIDER
MULLION DETAIL C/W STEEL REINFORCING

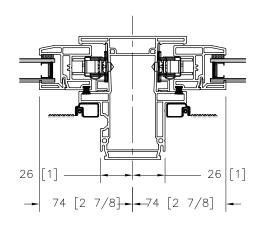
SAMPLE ELEVATION EXTERIOR VIEW

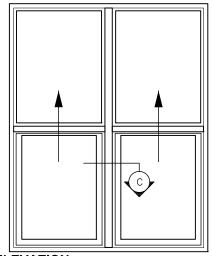


A B

B. SINGLE HUNG - PICTURE MULLION DETAIL

SAMPLE ELEVATION EXTERIOR VIEW





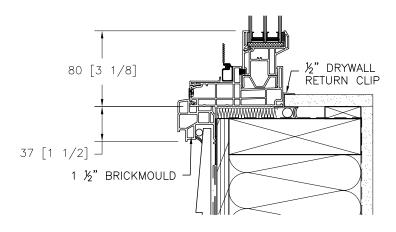
C. SINGLE HUNG - SINGLE HUNG
MULLION DETAIL

SAMPLE ELEVATION EXTERIOR VIEW



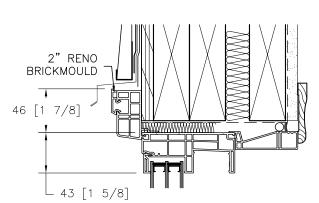
### **SUMMIT**

## 9700 SERIES SECTION DETAILS OPTIONS



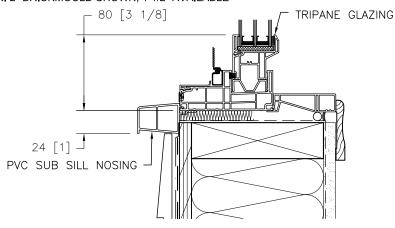
#### A - 1 1/2" BRICKMOULD AND 1/2" DRYWALL CLIP

OPTION: 1/2" DRYWALL CLIP SHOWN; 3/4" AVAILABLE.



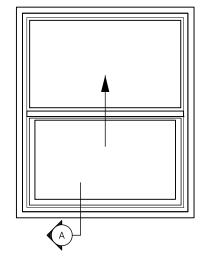
#### **B-2" 'RENO' BRICKMOULD**

OPTION: 2" BRICKMOULD SHOWN; 1 1/2" AVAILABLE



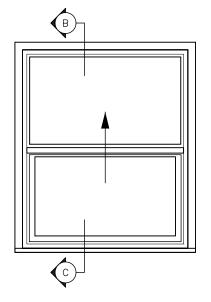
#### **C - PVC SUBSILL NOSING**

OPTION



#### SAMPLE ELEVATION

EXTERIOR VIEW

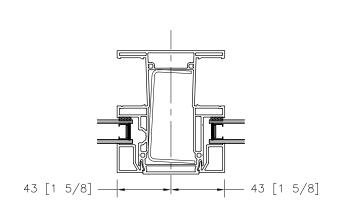


SAMPLE ELEVATION EXTERIOR VIEW

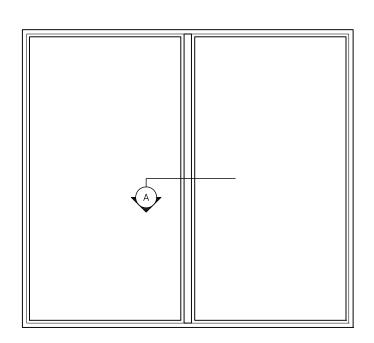


## **SUMMIT**

9700 SERIES
SECTION DETAILS
REINFORCING





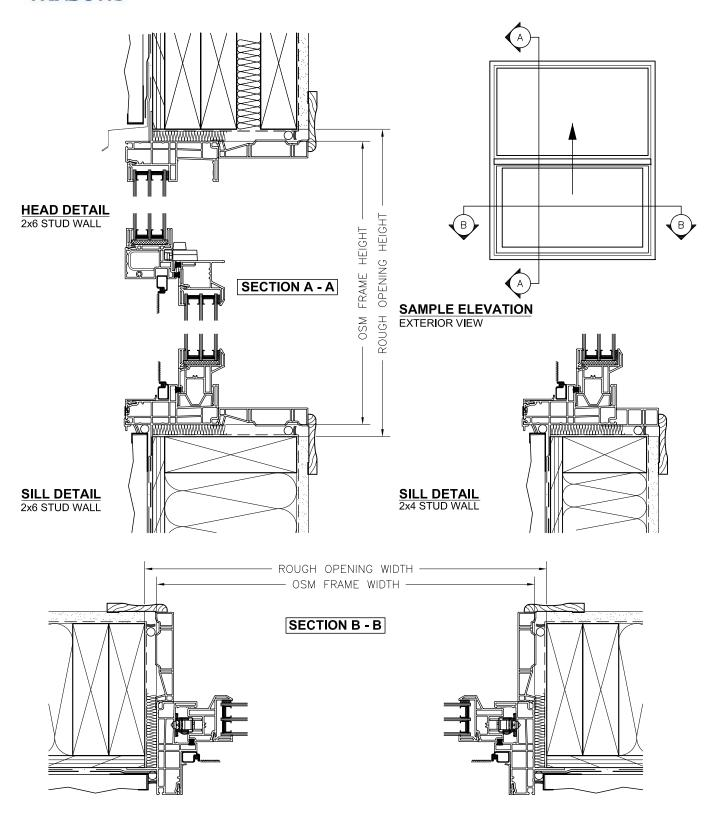


SAMPLE ELEVATION EXTERIOR VIEW

# ALL WEATHER WINDOWS

## **SUMMIT**

# 9700 SERIES SECTION DETAILS WALL DETAILS



JAMB DETAIL 2x6 STUD WALL